The Ariake Japan Web Site

Our Web site contains a variety of information about the Company

http://www.ariakejapan.com/en/



▲ Home

Please visit this page to view information for shareholders and investors

http://www.ariakejapan.com/en/ir



▲ IR Top Page

Stock Information

Fiscal year April 1 to March 31 next year

Record date for receipt of year-end dividends

March 31

Record date for receipt of 2nd quarter dividends

September 30

General shareholders' meeting

Held in June each year

Stock transfer agent Account managers for

Mitsubishi UFJ Trust and Banking Corporation

special accounts Inquiries

7-10-11, Higashisuna, Koto-ku,

Tokyo 137-8081, Japan

Mitsubishi UFJ Trust and Banking Corporation

Securities Transfer Section

TEL: 0120-232-711 (Toll free only in Japan)

Tokyo Stock Exchange, First Section Stock listing Announcement

The Company posts information about settlement announcement on its website.

http://www.ariakejapan.com/

Precautions

- 1. Due to the conversion of all shares to book-entry form, in principle, changes of address, requests to purchase shares and other procedures for shareholders will be performed by the account manager (securities company, etc.) for each shareholder's account. These procedures are not performed by the Company's stock transfer agent (Mitsubishi UFJ Trust and Banking).
- 2. For all procedures concerning stock registered in the special account, please contact Mitsubishi UFJ Trust and Banking, which is the manager of this account. These procedures are handled at the head office and all branches of Mitsubishi UFJ Trust and Banking.
- 3. Accrued dividends can be received at the head office or any branch of Mitsubishi UFJ Trust and Banking.

April 1, 2008 March 31, 2009

Business Report

THE FINE FLAVORS OF



Securities code number : 2815



CONTENTS

1 TO OUR SHAREHOLDERS

We have completed our "global six-pillar system" with the start of full-scale operations at the two factories in Europe. This gives us an optimal regional production system that can consistently provide customers with high-quality products and respond to a diverse range of customer needs.

O3 SPECIAL ISSUE

Global Network

05 TOPICS

- Large organic vegetable farm on Isahaya reclamation area
- Ariake at Tokyo Taste The World Summit of Gastronomy 2009
- Dear.SOUP gift package for shareholders

○7 CONSOLIDATED OPERATING RESULTS

Operating and Financial Review of This Fiscal Year

OS CONSOLIDATED FINANCIAL STATEMENTS

Balance Sheets / Statements of Income / Statements of Cash Flows / Statements of Changes in Shareholders' Equity

12 NON-CONSOLIDATED FINANCIAL STATEMENTS

Balance Sheets / Statements of Income / Statements of Changes in Shareholders' Equity


13 INVESTOR INFORMATION

Stock Data / Stock Price / Company Profile

TO OUR SHAREHOLDERS

www.ariakejapan.com/

We have completed our "global factories in Europe. This gives us customers with high-quality prod





President (COO)

Kineo Okada

Tomoki Tagawa

six-pillar system" with the start of full-scale operations at the two an optimal regional production system that can consistently provide ucts and respond to a diverse range of customer needs.

We are pleased to present the Ariake Group's "Business Report" for the year ended March 31, 2009 (FY2009) and to have this opportunity to offer our shareholders.

During the consolidated fiscal year, the Japanese economy rapidly weakened as corporations put off capital investments and adjusted inventories due to uncertainty about the future stemming from hikes in the price of crude oil and commodities and the global financial crisis that originated from the subprime mortgage problem in the U.S.

In the food industry, business conditions were harsh as consumer spending stagnated for several reasons including deterioration in employment and income conditions due to weak corporate earnings.

In this environment, as a leading manufacturer in the field of natural seasonings, the Group is anticipating customer needs and actively working to expand existing businesses both overseas and within Japan and to actively develop new business fields. In addition, the Group is striving to ensure "food safety" and "high quality."

The Company has traditionally built plants not only in Japan but also overseas in order to expand its natural seasoning business throughout the world. In particular, the Company has made around 20 billion yen worth of large-scale capital investments over the past couple of years throughout the world for the construction and expansion of its factories. Last year operations at two European

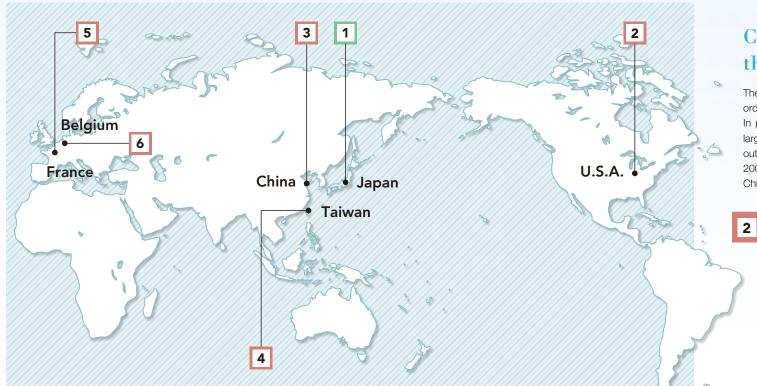
plants were launched, completing the "global six-pillar system" of production and sales bases, centered on Japan but including the U.S., China, Taiwan, Belgium, and France. This "global six-pillar system" will result in optimal regional production system that can provide a stable and high-quality supply of products and create a system that can handle all the needs of our many customers.

During the consolidated fiscal year, the Company not only reorganized or eliminated product lines that were no longer profitable but also coordinated and cooperated with customers, and these efforts included establishing a system that can rapidly and efficiently meet the needs of customers by having the headquarters laboratories conduct some of the R&D that had previously only been carried out at the Kyushu Plant and not raising product prices when the price of crude oil and commodities jumped. In addition to launching operations at the European plants, the Company started marketing new products from Europe in Japan and focused on expanding sales.

To show our appreciation for the daily support of our shareholders and with hope for their continued support, we plan to pay an annual dividend of 40 yen per share, which is 10 yen greater than the previous fiscal year.

We look forward to receiving your continued guidance and encouragement.

ARIAKE JAPAN Co., Ltd.



▼ Status of new construction and expansion at No.2 Kyushu Plant Building area: 57,100m² Land area: 131,284m²

Existing plant

Completed an optimal regional production system based on the "global six-pillar system"

The Company has built plants not only in Japan but also overseas in order to expand its natural seasonings business throughout the world. In particular, the Company has made around 20 billion yen worth of large-scale capital investments over the past couple of years throughout the world for the construction and expansion of its factories. In 2008, operations started at two European factories and a subsidiary in China completed construction of a factory in March 2009. This gives

us a "global six-pillar system" of production and sales bases that is centered on Japan and includes the U.S., China, Taiwan, Belgium and France. This "global six-pillar system" will result in optimal regional production system that can provide a stable and high-quality supply of products and create a system that can handle all the needs of our many customers.

U.S.A.



■ Company Name ARIAKE U.S.A., Inc.

I Office Location Harrisonburg, Virginia, USA Established February 1985

Capital US\$18 million

3 China



Company Name QINGDAO ARIAKE FOODSTUFF Co., Ltd.

Office Location Jiaonan, Qingdao, China Established December 1994

Capital US\$5.12 million

Japan

Capital

Company Name ARIAKE JAPAN Co., Ltd. Headquarters Location Shibuya-ku, Tokyo Plant Location

Kita-Matsuura-gun, Nagasaki Established June 1966 ¥7,095 million

4 **Taiwan**

Plant expansion

Packing Center

R&D Center



Company Name Taiwan Ariake Foods Co., Ltd. ■ Office Location Ping Tung, Taiwan Established

May 1985 Capital NT\$250 million

5 **France**



Company Name F.P. Natural Ingredients S.A.S. ■ Office Location Alencon, France

Established March 2003 Capital €16 million

6 **Belgium**



Company Name F.P.N.I.BELGIUM N.V. Office Location Maasmechelen, Belgium

Established January 2004 €30 million Capital

ARIAKE JAPAN Co., Ltd.

No.2 Plant

Large organic vegetable farm on Isahaya reclamation area







ion field

Garlic field



Harvesting flavorful organic vegetables that will be used to make soup



A recycling-based agribusiness

A new approach to agriculture for growing vegetables in a manner consistent with a society in which all resources are recycled

At Ariake Farm, the recycled material once again becomes soil

As the specialty fermented fertilizer breaks down, the beneficial bacteria eradicate the harmful bacteria





is into high-grade fermented fertilizer

Fermented compost production machine

Live bacteria fermented ferblizer

Isahaya reclamation area (central area)
Total area: 587 ha

600m

Ariake Farm Organic Farming Zone
Area of 60 ha (180,000 tsubo (1 tsubo = 3.3m²))



Aerial view of the expansive organic vegetable fields of Ariake Farm

Ariake Japan affiliate Ariake Farm Co., Ltd., which was established in 2005, started a large agricultural operation on reclaimed land along Isahaya Bay in Nagasaki in April 2008. The facility will help provide us with a reliable supply of safe, secure and low-cost organic vegetables.

Ariake Farm will grow vegetables on a site of about 60 hectares, which is approximately 10% of the reclaimed land in this area, to grow vegetables without the use of agricultural chemicals or chemical fertilizers. This is the largest organic agricultural operation in Japan.

Ariake Farm will directly produce a large volume of Japanese-grown organic vegetables with complete traceability. With these vegetables, Ariake Japan plans to make its soup products and to develop healthy products made primarily from vegetables. Furthermore, we believe that these vegetables will be superior to imported vegetables in terms of both their safety and prices.

We currently grow onions, garlic, carrots and green onions. By 2011, when we plan to have a full-scale production system in place, we expect to have an annual output of 2,500 tons of vegetables.

After processing these organic vegetables to produce bouillon, we will use biotechnology to recycle the remnants of the vegetables as compost. This will make our operations even more environmentally responsible by contributing to recycling.

Ariake at Tokyo Taste – The World Summit of Gastronomy 2009

Tokyo Taste took place at the Tokyo International Forum for three days beginning on February 9, 2009. This event was held to increase the international exchange of ideas of chefs and cooking culture. There were presentations and cooking demonstrations by 21 famous chefs from eight countries. Participants included Joel Robuchon and Ferran Adria. The summit also included exhibits by a number of companies that support the objective of this event.

Ariake was a popular exhibitor at Tokyo Taste, giving visitors an opportunity to sample Infusion Bouillon and many other Ariake products. Joel Robuchon, who helped to develop this product, spent time at the Ariake booth to explain why Infusion Bouillon is so special. This bouillon generated a strong response from the large number of visitors to our booth. Many people asked for a household version of this product in addition to the foodservice version.

In response to requests from visitors to Tokyo Taste, Joel Robuchon set aside time to give out autographs and pose for pictures. This made the gastronomy summit an even more enjoyable and worthwhile event.



▼ The Ariake Japan booth



▼ The Infusion Bouillon corner



Dear.SOUP gift package for shareholders

Shareholders of record on March 31, 2009 who have held at least 100 shares of Ariake Japan stock for at least one year will receive at no cost a gift package containing seasoning products and Western-style sauce products.



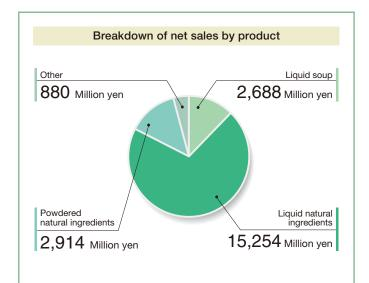
At least one unit (100 shares) but no more than ten units (1,000 shares)

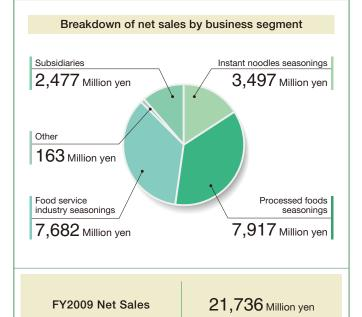
3,000 yen value (equivalent to 6,000 yen / year)

More than ten units (1,000 shares)

4,000 yen value (equivalent to 8,000 yen / year)

05 ARIAKE JAPAN Co., Ltd.





Consolidated net sales shrank 5.3% (1,225 million yen) year on year, to 21,736 million ven. Non-consolidated net sales shrank 3,7% (731 million yen) year on year to 19,258 million yen, mainly because of stagnant consumption due to growing defensiveness among Japanese consumers regarding spending and fiercer competition with rival companies. Broken down by segment, the Group recorded year on year growth in sales of 0.8% in the processed food segment as a result of the benefits of a sales strategy for prepared foods but saw sales shrink 4.9% year on year in the instant noodle segment and 6.6% year on year in the restaurant industry as consumers became more thrifty regarding eating out.

As for sales for consolidated subsidiaries, sales decreased 17.5% year on year mainly because of economic downturn overseas.

Consolidated operating income shrank 29.0% (1,183 million yen) year on year to 2,890 million yen as operating income from the Company declined, operating income from overseas subsidiaries fell as sales shrank, and expenses rose such as those for raw materials used by subsidiaries. Consolidated operating income to net sales was 13.3%.

Operating income for the Company fell 13.4% (502 million yen) year on year to 3,254 million yen because of not only a decline in sales but also an increase in expenses such as for raw materials (by 392 million yen) and energy due to hikes in crude oil prices (by 72 million yen).

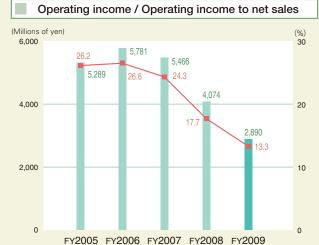
Consolidated ordinary income declined 47.6% (1,663 million yen) year on year to 1,830 million yen, and consolidated ordinary income to net sales was 8.4%.

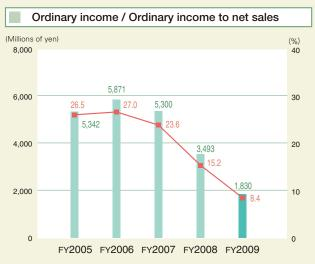
Ordinary income for the Company fell 34.3% (1,303 million yen) year on year to 2,491 million yen for various reasons including the decline in operating income and the recording of 827 million yen in loss on valuation of derivatives.

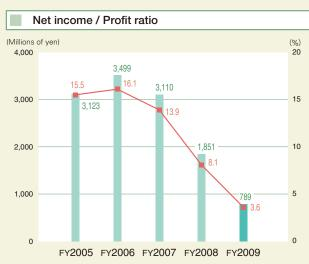
The Company has concluded long-term foreign exchange contracts for ten years or so in order to hedge foreign exchange risk related to imports from overseas subsidiaries. Starting this fiscal year, as there were changes in accounting policies for recording gains and losses, the unrealized losses on these contracts resulted in the recording of the above loss under non-operating expenses.

Consolidated net income fell 57.4% (1,061 million yen) year on year to 789 million yen, and non-consolidated net income fell 35.2% (776 million yen) year on year to 1,428 million yen.



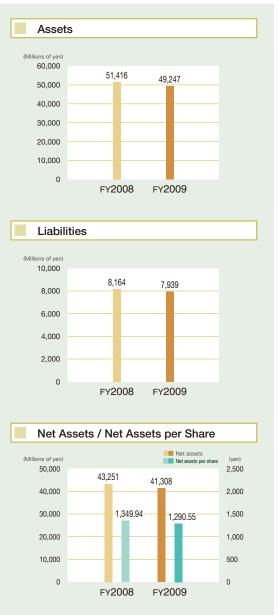




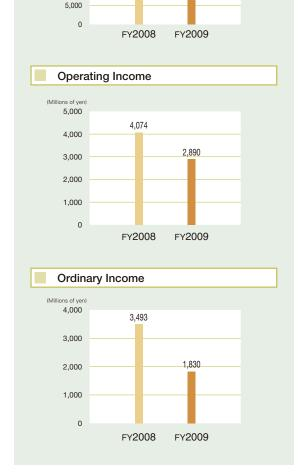


Consolidated Balance Sheets		(Millions of yen)
	FY2008 As of March 31, 2008	FY2009 As of March 31, 2009
Assets		
Current assets	20,515	20,885
Fixed assets	30,901	28,362
Tangible fixed assets	27,218	24,715
Intangible fixed assets	116	88
Investments and other assets	3,565	3,557
Total assets	51,416	49,247
Liabilities		
Current liabilities	6,506	6,601
Long-term liabilities	1,658	1,338
Total liabilities	8,164	7,939
Net Assets		
Shareholders' equity	42,239	41,912
Unrealized gains and adjustments	730	(835)
Minority interest	282	230
Total net assets	43,251	41,308
Total liabilities and net assets	51,416	49,247

Note: Amounts presented are rounded down to the nearest million yen.



Consolidated Statements of Income		(Millions of yen)
	FY2008 From April 1, 2007 to March 31, 2008	FY2009 From April 1, 2008 to March 31, 2009
Net sales	22,961	21,736
Cost of sales	14,765	14,781
Gross profit	8,196	6,955
Selling, general and administrative expenses	4,122	4,064
Operating income	4,074	2,890
Non-operating income	200	279
Non-operating expenses	781	1,339
Ordinary income	3,493	1,830
Extraordinary gains	235	1
Extraordinary losses	308	59
Income before income taxes	3,421	1,772
Income, inhabitant and business taxes	1,608	1,005
Adjustments for income and other taxes	(53)	(17)
Minority interest in net income	14	(4)
Net income	1,851	789



Net Sales

(Millions of yen)

30,000

25,000

20,000

15,000

10,000

22,961

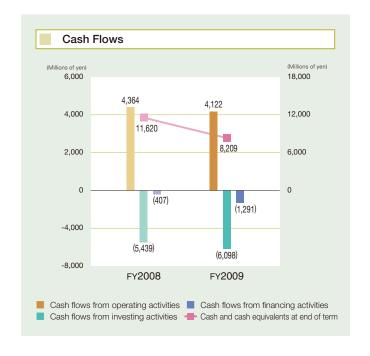
21,736

Note: Amounts presented are rounded down to the nearest million yen.

CONSOLIDATED FINANCIAL STATEMENTS

Consolidated Statements of Cas	(Millions of yen)	
	FY2008 From April 1, 2007 to March 31, 2008	FY2009 From April 1, 2008 to March 31, 2009
I . Cash flows from operating activities	4,364	4,122
I. Cash flows from investing activities	(5,439)	(6,098)
■. Cash flows from financing activities	(407)	(1,291)
IV. Exchange difference of cash and cash equivalents	174	(143)
V. Decrease in cash and cash equivalents	(1,308)	(3,410)
VI. Cash and cash equivalents at beginning of term	12,928	11,620
VII. Cash and cash equivalents at end of term	11,620	8,209

Note: Amounts presented are rounded down to the nearest million yen.



Shareholders' equity Unrealized gains and adjustments

Consolidated Statements of Changes in Shareholders' Equity (From April 1, 2008 to March 31, 2009)

	Official College County						l <u> </u>				
	Common stock	Capital surplus	Retained earnings	Treasury stock	Total shareholders' equity	Unrealized gains on other securities	Deferred gains on hedges	account for foreign	Total unrealized gains on other securities	Minority interest	Total net assets
Balance as of March 31, 2008	7,095	7,833	29,366	(2,055)	42,239	(9)	(224)	963	730	282	43,251
Amount of fluctuation during the consolidated fiscal year											
Dividend from retained earnings			(1,114)		(1,114)				_		(1,114)
Net income			789		789				_		789
Acquisition of treasury stock				(2)	(2)				_		(2)
Disposal of treasury stock			(0)	0	0				_		0
Amount of fluctuation of items other than shareholders' equity during the consolidated fiscal year (net)						79	224	(1,869)	(1,565)	(51)	(1,617)
Total amount of fluctuation during the consolidated fiscal year	_	_	(324)	(1)	(326)	79	224	(1,869)	(1,565)	(51)	(1,943)
Balance as of March 31, 2009	7,095	7,833	29,041	(2,057)	41,912	70	_	(905)	(835)	230	41,308

Note: Amounts presented are rounded down to the nearest million yen.

(Millions of yen)

NON-CONSOLIDATED FINANCIAL STATEMENTS

www.ariakejapan.com/

Non-consolidated Balance Sheets (Millions of yen)								
	FY2008 As of March 31, 2008	FY2009 As of March 31, 2009						
Assets								
Current assets	18,336	19,271						
Fixed assets	28,246	28,060						
Tangible fixed assets	16,572	15,205						
Intangible fixed assets	20	19						
Investments and other assets	11,652	12,835						
Total assets	46,583	47,332						
Liabilities								
Current liabilities	3,210	3,718						
Long-term liabilities	1,239	865						
Total liabilities	4,450	4,583						
Net assets								
Shareholders' equity	42,365	42,678						
Unrealized gains and adjustments	(233)	70						
Total net assets	42,132	42,749						
Total liabilities and net assets	46,583	47,332						

Non-consolidated Statements o	(Millions of yen)	
	FY2008 From April 1, 2007 to March 31, 2008	FY2009 From April 1, 2008 to March 31, 2009
Net sales	19,990	19,258
Cost of sales	12,903	12,841
Gross profit	7,086	6,417
Selling, general and administrative expenses	3,329	3,163
Operating income	3,757	3,254
Non-operating income	175	237
Non-operating expenses	136	1,000
Ordinary income	3,795	2,491
Extraordinary gains	200	_
Extraordinary losses	276	85
Income before income taxes	3,719	2,406
Income, inhabitant and business taxes	1,580	995
Adjustments for income and other taxes	(66)	(17)
Net income	2,205	1,428

Note: Amounts presented are rounded down to the nearest million yen.

Note: Amounts presented are rounded down to the nearest million yen.

Non-consolidated Statements of Changes in Shareholders' Equity (From April 1, 2008 to March 31, 2009)

		(Millions	of	VΕ
--	--	-----------	----	----

		Shareholders' equity								Unrealized				
		Capita	l surplus		Reta	ained earni	ngs			Total	Unrealized	Deferred	Total	Total net
	Common	Capital	Total capital	Legal reserve of	Other r	etained ea	rnings	Total	Treasury	shareholders'	gains on	gains on	unrealized	assets
	stock	reserve		ratained earnings	Reserve for special depreciation	Special reserve fund	Earned surplus carried forward	retained earnings	stock	equity	other securities	hadaac	gains and adjustments	
Balance as of March 31, 2008	7,095	7,833	7,833	441	98	7,820	21,132	29,492	(2,055)	42,365	(9)	(224)	(233)	42,132
Amount of fluctuation during the fiscal year														
Allowance of reserve for special amortization					5		(5)	_		_				_
Withdrawal of reserve for special amortization					(21)		21	_		_				_
Dividend from retained earnings							(1,114)	(1,114)		(1,114)				(1,114)
Net income							1,428	1,428		1,428				1,428
Acquisition of treasury stock									(2)	(2)				(2)
Disposal of treasury stock							(0)	(0)	0	0				0
Amount of fluctuation of items other than shareholders' equity during the consolidated fiscal year (net)											79	224	303	303
Total amount of fluctuation during the fiscal year		_	_	_	(16)	_	330	314	(1)	312	79	224	303	616
Balance as of March 31, 2009	7,095	7,833	7,833	441	82	7,820	21,463	29,807	(2,057)	42,678	70	_	70	42,749

Note: Amounts presented are rounded down to the nearest million yen.

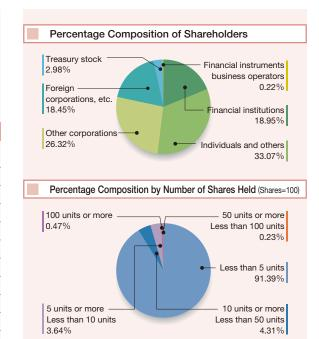
INVESTOR INFORMATION www.ariakejapan.com/

Stock Data (As of March 31, 2009)

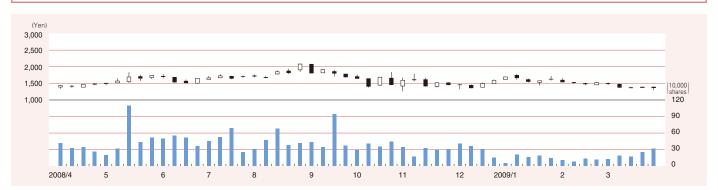
Total number of shares authorized to be issued. . 130,000,000 shares Total issues and outstanding shares 32.808.683 shares Number of shareholders . Stock exchange listing....Tokyo Stock Exchange, First Section Securities code number......

Major Shareholders (Top. 10)

Wajor Shareholders (100 10)		
Name of Shareholders	Thousand Shares	Percentage
Japan Food Business Co., Ltd.	5,338	16.27
Kineo Okada	4,217	12.85
State Street Bank and Trust Company	3,203	9.76
Kineo Okada Scholarship Foundation	2,196	6.69
National Mutual Insurance Federation of Agricultural Cooperatives	1,502	4.57
Naoki Okada	1,439	4.38
Japan Trustee Service Bank, Ltd. (Trust Account)	1,140	3.47
The Master Trust Bank of Japan, Ltd. (Trust Account)	791	2.41
Japan Trustee Services Bank, Ltd. (Trust Account 4G)	787	2.40
Ohsho Food Service Corp.	784	2.39



Stock Price (Weekly)



Company Profile (As of March 31, 2009)

Trade Name ARIAKE JAPAN Co., Ltd.

Representative Kineo Okada, Chairman of the Board (CEO)

> Tomoki Tagawa, President (COO)

Established June 2, 1966

Capital 7,095,096 thousand yen

Employees

Business Activities

- 1. Manufacture, processing and sale of natural seasonings
- 2. Production, processing, import / export and sale of livestock products
- 3. Processing, import / export and sale of marine products
- 4. Production, import / export and sale of nonpharmaceutical products
- 5. Restaurant management
- 6. Technical guidance concerning the above activities
- 7. Operations incidental to above activities

Bank Sumitomo Mitsui Banking Corp.

The Bank of Tokyo-Mitsubishi UFJ, Ltd.

Affiliated

- ARIAKE U.S.A., Inc.
- QINGDAO ARIAKE FOODSTUFF Co., Ltd.
- Taiwan Ariake Foods Co., Ltd.
- F.P.Natural Ingredients S.A.S.
- F.P.N.I.BELGIUM N.V
- Dear, SOUP Co., Ltd.
- A.C.C. Co., Ltd.

Office Location

Headquarters

3-2-17, Ebisu-Minami, Shibuya-ku, Tokyo 150-0022 TEL: 03-3791-3301

TEL: 03-3791-3350 (Marketing Department) TEL: 03-3791-3302 (General Affairs Department)

Kvushu Plant

- No.1 Kvushu Plant
- No.2 Kyushu Plant
- Central Research Laboratory R&D Center
- Packing Center

1572-21. Kouramen Aza Kourahama. Saza-cho. Kita-Matsuura-gun, Nagasaki 857-0361

TEL: 0956-63-5500

Nagoya Branch

3-11-20, Sakae, Naka-ku, Nagoya 460-0008 TEL: 052-238-7700

Osaka Branch

1-3-5. Kvomachibori, Nishi-ku, Osaka 550-0003 TEL: 06-6459-3771

Fukuoka Branch

3-15-19, Hakataekimae, Hakata-ku, Fukuoka 812-0011 TEL: 092-475-2990

Sapporo Sales Office

WALL ANNEX 601, 9-1, Kita nijo Nishi, Chuo-ku, Sapporo 060-0002 TEL: 011-272-2881

Sendai Sales Office

HSG Building 5F, 4-7, Kitame-machi, Aoba-ku, Sendai 980-0023 TEL: 022-225-3590



Headquarters building

ARIAKE JAPAN Co., Ltd. ARIAKE JAPAN Co., Ltd.